

BESPOKE

By Burlington[®]

Traditional, with a unique difference

Bespoke by Burlington is a unique collection of hand-decorated and coloured ceramics. Offering a new level of customisation in bathroom design, the exciting collection draws inspiration from nature and famous eras of design.

Made to order by skilled craft workers in Staffordshire, England, using the finest materials, the collection is presented on a selection of Burlington's best-selling Edwardian basins and WCs. Bespoke by Burlington brings a new choice to traditional bathrooms, moving further away from the well-worn minimalist look. The new collection places the brand at the forefront of modern-day bathroom design, whilst remaining true to its historic traditional influences and style.

Burlington's enduring commitment to quality and authentic traditional style, with a contemporary approach to colour and décor, is showcased in the Bespoke collection. From the intricate hand-illustrated patterns of the Art Deco, Floral, Seascape and Cityscape decorated designs, to the bold and captivating shades of the Confetti Pink, Alaska Blue and Moon Grey ceramics, the new collection exudes confidence and distinction.

Uniqueness defined, Burlington Bespoke brings you traditional, as you've never seen it before.





Meet The Designer

Created in collaboration with Julie Ingham

A leading British designer, Sussex-based Julie Ingham specialises in the creation of distinctive prints for homewares and fashion. One half of creative design duo Jules and Ginny, Julie Ingham's hand-illustrations have appeared in books, giftware, tableware and fabrics.

A celebration of the decorated and coloured ceramics of bygone eras, Bespoke by Burlington takes Julie's pattern and illustration work to the bathroom. Drawing inspiration from classic colour palettes, botanical design, architecture and vintage tableware, the new collection offers an elegant and personalised take on classic bathroom décor.



The Colours Collection

Distinctive and undeniably striking, the new colours within the Burlington Bespoke collection provide the ultimate opportunity for originality within the bathroom. Inspired by the bolder colours synonymous with the early to mid 1900's, Confetti Pink, Alaska Blue and Moon Grey introduce a playful and contemporary twist to traditional ceramics.

Presented across select pieces in Burlington's comprehensive collection of WCs and Edwardian basins, the pieces promise to make an impressive statement within any modern-day traditional bathroom interior.








Moon Grey

Subtle yet distinctive, the Moon Grey ceramics introduce a subtle approach to incorporating colour into the bathroom. A soothing and elegant shade, the sophisticated tones of the soft grey perfectly complement the characteristic shapes of Burlington's Edwardian ceramics, resulting in bathrooms that are as timeless as they are stylish. Whether teamed with period panelling and statement wallpaper or with warm rustic terracotta tones, the classic appeal of Moon Grey is guaranteed to create a bathroom with effortless, traditional charm.









Alaska Blue

Inspired by the coloured suites of the late 1900s, the cool and contemporary Alaska Blue ceramics demonstrate how to bring colour into the 21st century traditional bathroom. Sophisticated yet bold and beautifully daring, Alaska Blue offers a twist on a classic vintage bathroom style. A refreshing yet refined shade, the crisp and confident tones of the ceramics will pair effortlessly with modern, pastel inspired colour palettes or a bold wallpaper scheme.















Confetti Pink

Paying homage to the mid-century era, the confident blushing shade of Confetti Pink strikes the perfect balance between authentic traditional style and characterful contemporary design. With a bold nod to a retro aesthetic, three of Burlington's Edwardian basins and a selection of WCs are available in this rosetinted hue resulting in a distinctly unique and modern take on the classic bathroom. Whether paired with a corresponding blush palette and contrasting black accents, or teamed with a neutral backdrop, the Confetti Pink ceramics promise to add a striking look to your colour scheme.







The Decorated Collection

Art Deco


Characterised by the unmistakable shapes and colours synonymous with 1920s and 1930s style, the Art Deco range was inspired by architecture and vintage tableware. Presented across three designs:

Martinez, Vienna and Charleston, the hand-illustrated patterns are applied across a selection of Burlington's Edwardian basins, pedestals and WCs.

An effortless pairing with the classic shapes of the ceramics, the Art Deco collection introduces a contemporary take on vintage design, allowing you to bring a subtle yet glamorous finish to the bathroom.







Martinez

Inspired by the iconic Martinez Hotel balcony in Cannes, the Martinez pattern fuses both linear and circular detailing, resulting in an exquisite decoration. A subtle incorporation of gold echoes the distinctive balcony design, leaving a lasting impression on select sizes of Burlington's Edwardian basin collection and WC ceramics. Ideal for those seeking a hint of refined glamour, the Martinez range promises to deliver a bathroom suite to be admired.





Vienna

A design that exudes confidence and charm, the vibrant appearance of the Vienna design blends a classic retro colour palette with the geometric shapes reminiscent of the Art Deco era. Inspired by the yellow ochre and black shades in vintage tableware, the Vienna collection acts as the perfect embellishment to Burlington's traditional ceramics, bringing a playful nod of the roaring twenties into today's bathroom.









Charleston

Drawing heavily on the linear and geometric designs of the early modern art movements, the elegant fan-like shape of the Charleston pattern creates an eye-catching focal point. Complementing the traditional silhouette of Burlington's ceramics, the delicate monochrome illustration is ideal for those wanting to add a unique embellishment to their bathroom interior.




The Decorated Collection

Floral

Presented across four diverse hand-illustrated designs, the Floral range of decorated pieces within the Burlington Bespoke collection expresses various ways of incorporating nature into the traditional bathroom. Showcasing the versatility of each of the unique floral patterns, the collection ranges from bold and vibrant palms to delicate blossoms and greenery, and is available across a selection of Burlington's Edwardian basins, pedestals and various WC styles.





Oriental Blossom

A hand painted watercolour floral piece, the Oriental Blossom pattern wanders across Burlington's traditional ceramics in a natural, graceful way. Featuring soft and translucent colours with hints of real gold, the elegant bespoke design offers a true feeling of uniqueness, as the pattern is applied by hand to each individual piece. With a delicate nod to the design featuring on the base of the pedestal and foot of the WC, Oriental Blossom is guaranteed to add a subtle floral sophistication to any bathroom suite.







Country Meadow

Soft blues, greens and neutral greys combine harmoniously in the Country Meadow design. Instilling a freshness with a botanical style, the details and intricacies of the design complement the classic shapes of the Edwardian basin design with a nod to the subtle design on the base of the WC, bringing a gentle hint of nature inspired beauty into the bathroom.









Spring Forest

Derived from a desire to capture people's love of greenery in the bathroom, Spring Forest strikes the perfect balance between delicate floral design and a contemporary colour palette. Inspired by the deco tiles found in 1930s bathrooms, the graceful pattern of green and grey foliage has been purposefully hand drawn to look as though it has fallen randomly over the ceramic piece, in a very natural setting. The result is a unique design that will enhance traditional bathroom suites of all types.







Botanical Pink

A true statement piece, the Botanical Pink pattern promises to bring a new lease of life to the modern-day traditional bathroom. A fun and playful twist on floral design, the vivid hand-illustrated fuchsia palms contrast beautifully against Burlington's crisp white ceramics. Whether used as a colourful focal point in a neutral setting or paired with equally vibrant shades and gold finishes, the Botanical Pink pattern brings a new and unique meaning to floral design.









The Decorated Collection

Favourite Places

The Favourite Places collection includes both Seascape, a classic blue design with a delicate nautical style pattern, and the Cityscape collection, a range that represents the iconic landmarks of Venice, London, New York and Paris in black and white hand illustrated patterns. From London's Big Ben to Venice's Rialto Bridge, the capsule collection celebrates each city's most notable architectural structures across Burlington's most popular Edwardian basin designs.





London

Inspired by the iconic structures that make up the capital's skyline, Big Ben and The London Eye take pride of place on the London Cityscape basin. Quintessentially British, the hand illustrated black and white pattern perfectly complements the traditional shape and design of the basin, delivering a bathroom centrepiece suited to both city and country dwellings alike.






Venice

Transporting you to a place of romance and culture, Venice's Rialto Bridge forms the eye-catching focal point of the Venice Cityscape design. An exceptionally detailed black and white illustration, the hand drawn depiction of the historic bridge over the city's Grand Canal is a beautiful match to the time-honoured design of Burlington.







New York

An illustration of the instantly recognisable Chrysler building is featured on the bespoke New York design. Completed by a minimalist linear pattern that mirrors the distinctive shape of the building, the New York pattern will bring a hint of city sophistication to any bathroom or cloakroom space.



Paris

Depicting one of the world's most famous landmarks, the Paris Cityscape basin celebrates the Eiffel Tower in hand illustrated beauty. The distinct shape of the historic structure is presented in a bespoke delicate monochrome pattern, reminiscent of its industrial roots.











Seascape

A graphic and illustrative design, the Seascape pattern offers a traditional twist on nautical style. Inspired by the classic blue and white porcelain tableware and sanitaryware of bygone time periods, the clean design manages to reflect the era and shape of the basin whilst nodding to a vintage colour palette. Delivering an inviting seaside feel, the Seascape basin will pair beautifully with crisp white linens and pale blue accents to create a relaxed Hamptons aesthetic, perfect for a coastal property or holiday home.



Bespoke Lettering

Offering new levels of customisation, Burlington's Bespoke Lettering provides the ultimate opportunity for personalised bathroom design. You can choose from three typefaces: Modern, Traditional or Script.

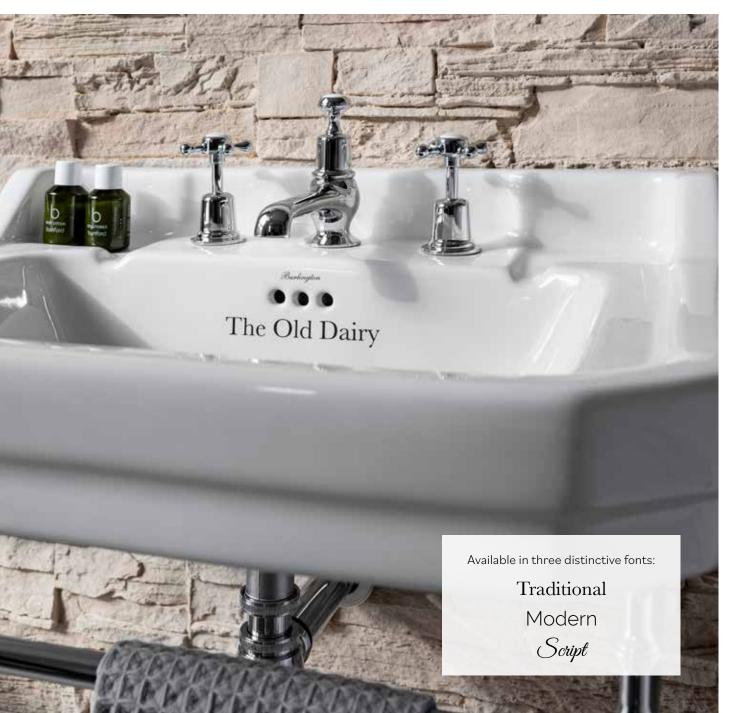
From contemporary barbershops and rustic B&B's, to residential ensuites, the Bespoke Lettering caters to all styles and settings, and introduces the opportunity for truly bespoke design.



Bespoke Lettering

Ideal for commercial, hospitality and residential design projects or your home, Bespoke Lettering offers the ultimate opportunity for personalisation. You may choose between three lettering styles and a choice of two locations, either across the front edge or for a subtler option, under the overflow across selected Edwardian basins.







Online

You can view the full Bespoke by Burlington collection on our website alongside exclusive Bespoke videos, styling tips for your bathroom and technical details about the product. If you would prefer to view in person, you can use the website's showroom locator to find your nearest Bespoke display.

By Phone

Our phone lines are open

Monday – Friday, 8:30 – 5:30pm (excluding bank holidays)

to answer any questions you may have and to assist with any technical or customer service queries.

+44 (0) 01322 473222

In Store

There is a local Burlington specialist near you.

To find your nearest retailer, search our website under burlingtonbathrooms.com/find-a-retailer

Guarantees

All Bespoke by Burlington products are made using the highest quality materials and are produced to meet or exceed European and U.K. Standards. With correct installation and use the products will give many years of trouble-free service.

All ceramic covered by Burlington's Lifetime guarantee*.

For more information on guarantees visit burlingtonbathrooms.com/guarantee

Inspiration

Follow us on







burlingtonbathrooms.com/bespoke







Part of the Bathroom Brands Group +44 (0)1322 473 222 info@bathroombrands.com burlingtonbathrooms.com