

BESPOKE

By Burlington®

Traditional with a *Twist*









BESPOKE

By Burlington[®]

Traditional with a *Twist*

A celebration of colour, intricacy and individuality, rejoice in new levels of customisation in modern-day bathroom design with Bespoke's unique collection of traditional style ceramics.

Honouring timeless design with vivid visuals, the Bespoke collection harnesses a unique twist on Burlington's best-selling basins and WCs. A marriage of historical influence and period style, Bespoke ceramics provide a distinctive and contemporary approach for present-day bathroom design.

Bespoke by Burlington provides a new take on traditional, replacing classic white with covetable colours, floral patterns, and unique personalisation. Made to order by skilled craft workers in Staffordshire, England, using the finest materials, the collection continues Burlington's enduring commitment to quality and authentic traditional design.





MEET THE DESIGNER: JULIE INGHAM

A leading British designer, Sussex-based Julie Ingham specialises in the creation of distinctive prints for homewares and fashion. One half of creative design duo Jules and Ginny, Julie Ingham's hand-illustrations have appeared in books, giftware, tableware and fabrics.

A celebration of the decorated and coloured ceramics of bygone eras, Bespoke by Burlington brings Julie Ingham's pattern and illustration into the bathroom. Drawing inspiration from classic colour palettes and botanical designs the floral collection offers an elegant and personalised take on classic bathroom décor.

THE *COLOURS* COLLECTION

Distinctive and diverse, the Colours collection within Bespoke by Burlington provides the ultimate opportunity to indulge in bathroom originality. Inspired by the bolder shades synonymous with the 'early to mid 1900s', the Colours collection embraces a contemporary twist across Burlington's most popular basins and WCs.

Presented across Enchanted Blue, Cosmic Green, Confetti Pink, Alaska Blue, Moon Grey, Jet Black and Medici, embrace colour across your Bespoke bathroom with the Colours Collection.







ENCHANTED BLUE

Reimagining Clair De Lune Blue, a colour celebrated in the luxe 1930's bathroom, Enchanted Blue showcases soft powder blue ceramics that deliver style and serenity to the bathroom. Marrying grace and grandeur, Enchanted Blue cements itself towards the playful end of the colour spectrum, with a presence that offers effortless extravagance in any modern or traditional bathroom suite.

As elegant as it is endearing, Enchanted Blue is perfect for those seeking escapism for the mind, without ever having to leave the comforting confides of home.












COSMIC GREEN

Inspired by the fashionable mint green bathrooms of the 1950s, Cosmic Green expresses charm and versatility, complementing a range of bathroom styles and designs.

Nowadays, Cosmic Green continues to express beauty in modern or traditional bathroom suites with a colour loved for its inviting and invigorating nature. Presented across selected Edwardian basins and WCs, embrace timeless design in your Bespoke bathroom with Cosmic Green.













CONFETTI PINK

Paying homage to mid-century modern pink, Confetti Pink boasts a bright blushing shade that balances characterful contemporary style with traditional design elements. With a bold nod to a retro aesthetic, three of Burlington's Edwardian basins and a selection of WCs are available in this rose-tinted hue resulting in a distinctly unique and modern take on the classic bathroom.

Whether paired with a corresponding blush palette and contrasting black accents, or teamed with a neutral backdrop, the Confetti Pink ceramics promise to add a striking look to your colour scheme.









ALASKA BLUE

Inspired by the colourful bathroom suites of the late 1900s, Alaska Blue features cool and contemporary ceramics that inject colour into the present-day traditional bathroom.

Sophisticated yet bold and beautifully daring, Alaska Blue offers a twist on a classic vintage bathroom style.

A refreshing yet refined shade, the crisp and confident tones of the ceramics will pair effortlessly with modern, pastel inspired colour palettes or a bold wallpaper scheme.














MOON GREY

Providing a timeless twist on conventional ceramics, Moon Grey injects subtle colour into the bathroom. A soothing and elegant shade, the sophisticated tones of the soft grey perfectly complement the characteristic shapes of Burlington's Edwardian ceramics, resulting in bathrooms that are as timeless as they are stylish.

Whether teamed with period panelling and statement wallpaper or with warm rustic terracotta tones, the classic appeal of Moon Grey is guaranteed to create a bathroom with effortless, traditional charm.












JET BLACK

Inspired by the precious gemstone of the North Yorkshire coastline, Jet emulates the lustrous depth of the Whitby Jet Stone. Where intensity and intrigue unite, Jet Black Edwardian basins and WCs make a striking addition to your bathroom design.

Featuring a high polish finish, the collection delivers a decadent, yet daring addition to any statement bathroom. From contrasting ceramics, to cohesive colour schemes, reimagine the possibilities of your Bespoke bathroom with Jet Black.











MEDICI

Taking its name from the historical shade, Ivoire de Medici, Medici boasts a classic bathroom finish. First introduced as a luxury bathroom colour in 1929, the warm ivory hue was achieved by Italian potters who worked under the patronage of the Medici family in Florence. Nowadays, Medici continues to benefit from a faithful following, accredited for its enlivening and enticing finish in homes of today.

A classic colour that's uniquely subtle, yet naturally inclined, discover the ultimate reminder of bygone eras for your Bespoke bathroom with Medici ceramics.








THE FLORAL COLLECTION Presented across four diverse hand-illustrated designs, the Floral collection of decorated pieces within Bespoke by Burlington expresses various ways of incorporating nature into traditional bathroom design. Showcasing the versatility of each of the unique floral patterns, the collection ranges from bold and vibrant palms to delicate blossoms and greenery, and is available across a selection of Burlington's Edwardian basins, pedestals and various WC styles.





ORIENTAL BLOSSOM

A hand painted watercolour floral piece, the Oriental Blossom pattern wanders across Burlington's traditional ceramics in a natural, graceful way. Using a soft colour palette of pinks, purples, and corals, Oriental Blossom features a delicate floral pattern that brings enhanced elegance to traditional ceramics. With a delicate nod to the design featuring on the base of the pedestal and foot of the WC, Oriental Blossom is guaranteed to add a subtle floral sophistication to any bathroom suite.







COUNTRY MEADOW

Vibrant blues, greens, and greys combine harmoniously in Country Meadow, a ceramic edit that celebrates British blooms within the bathroom. The details and intricacies of the design complement the classic shapes of the Edwardian basin design with a nod to the subtle design on the base of the WC, bringing a gentle hint of nature inspired beauty into the bathroom.









SPRING FOREST

Drawing inspiration from the beauty of Britain's natural landscape, Spring Forest features green and grey foliage, scattered across classic ceramics, for a delicate but distinctive look. Inspired by the deco tiles found in 1930s bathrooms, the graceful pattern of green and grey foliage has been purposefully hand drawn to look as though it has fallen randomly over the ceramic piece, in a very natural setting. The result is a unique design that will enhance traditional bathroom suites of all types.








BOTANICAL PINK

A true statement piece, the Botanical Pink pattern promises to bring a new lease of life to the modern-day traditional bathroom. Delivering a fun and playful twist on florals, Botanical Pink features a vibrant fuchsia palm pattern that contrasts beautifully with Burlington's classic white ceramics. Whether used as a colourful focal point in a neutral setting or paired with equally vibrant shades and gold finishes, the Botanical Pink pattern brings a new and unique meaning to floral design.









THE <i>LET</i>	<i>TERING</i> COLLECTION
the ultimate opportun	customisation, Burlington's Bespoke Lettering provides ity for personalised bathroom design. You can choose by typefaces: Modern, Traditional or Script.
the Bespoke Letterin	parbershops and rustic B&B's, to residential ensuites, g caters to all styles and settings, and introduces the portunity for truly bespoke design.



LETTERING

Bringing unique personalisation to any bathroom, Bespoke Lettering offers three typefaces - Modern, Traditional, and Script - with a choice of location, with across the front edger or under the overflow across selected Edwardian basins.







ONLINE

You can view the full Bespoke by Burlington collection on our website alongside exclusive Bespoke videos, styling tips for your bathroom and technical details about the product. If you would prefer to view in person, you can use the website's showroom locator to find your nearest Bespoke display.

BY PHONE

Our phone lines are open

Monday – Friday, 8:30 – 5:30pm (excluding bank holidays)

to answer any questions you may have and to assist with any technical or customer service queries.

+44 (0) 1322 473222

IN STORE

There is a local Burlington specialist near you.

To find your nearest retailer, search our website under burlingtonbathrooms.com/find-a-retailer

GUARANTEES

All Bespoke by Burlington products are made using the highest quality materials and are produced to meet or exceed European and U.K. Standards. With correct installation and use the products will give many years of trouble-free service.

All ceramic covered by Burlington's Lifetime guarantee*.

For more information on guarantees visit burlingtonbathrooms.com/guarantee

INSPIRATION

Follow us on







burlingtonbathrooms.com/bespoke





